REGISTRY OF COMPANIES AND BUSINESS NAMES HELP GUIDE ON RENEWING A BUSINESS NAME

Please note that Company and Business Names used within this help guide are for illustrative purposes only. Any similarity to actual Company or Business Names is coincidence.

Should you have any inquiries with regards to the ROCBN system, kindly contact our ROCBN Help Desk at +673 2380505 or email them at info.rocbn@mof.gov.bn

Registry of Companies and Business Names Operating hours are from: Monday – Thursday & Saturday, 8.00 am - 3.30 pm.

Table of Content:	_				$\overline{}$			
	1 1	וםו	Г/	$\supset \Gamma$	\cap	NIT		ITC
		ιві	- 1	JE .		IN I	-	

STEPS TO RENEWING A BUSINESS NAME

With the ROCBN system, all Business Names will now be required to file a renewal application of their every 3 years for a fee of BND30.00. The purpose of this is to ensure the registry is kept up-to-date. A reminder email will be sent to the business owner <u>one month</u> *before* the renewal date.

1. Select the Business Name which is to be renewed under My Items.



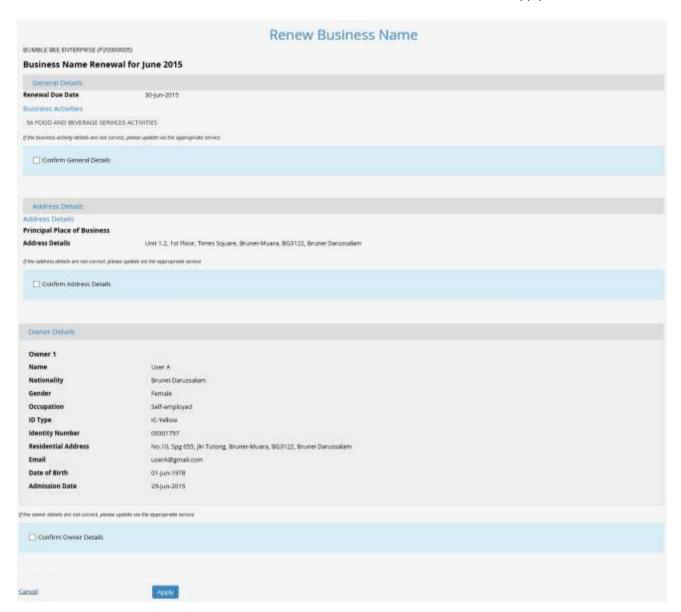
2. Click on the Maintain Business Name button.



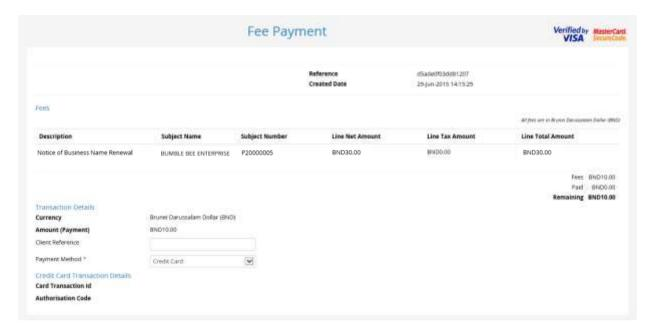
3. Click on Renew a Business Name.



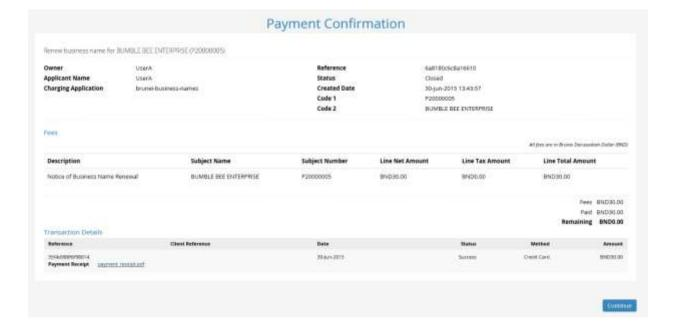
4. Indicate each checkbox under each section for confirmation of details. Click the Apply button.



5. Proceed with payment of the application (For further steps on payment as well payment options, please refer to guide xx).



6. After successful online payment has been made, you will be brought to the payment confirmation page. An Email confirmation containing a copy of your payment receipt will be attached. Click the **Continue** button.



7. **Renewal due date** has now be updated. Approval for renewing a business name is instant and does require any review by ROCBN.

